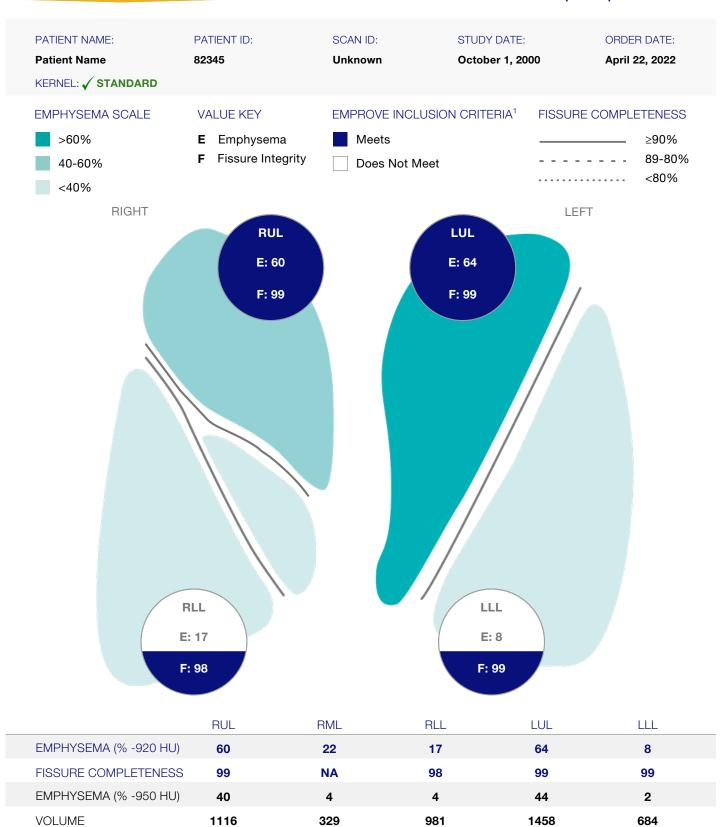


Job Name: SeleCT-report-emprove-no-combined



Disclaimer: This report neither constitutes, nor replaces a radiological analysis. The medical and legal responsibility with respect to the diagnosis and choice of therapy remains solely with the responsible physician. Analysis by Imbio.



PATIENT NAME: **Patient Name** 

PATIENT ID:

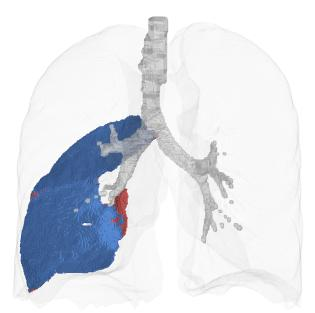
82345

SCAN ID: Unknown STUDY DATE: October 1, 2000 ORDER DATE: April 22, 2022

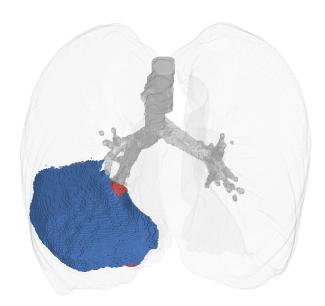
KERNEL: **✓ STANDARD** 

## LUNG FISSURE VISUALIZATION

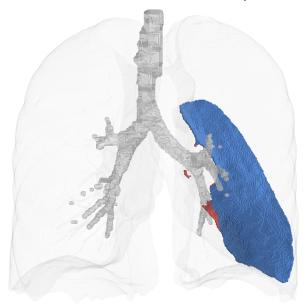
Complete Incomplete



Right Oblique Fissure 98% Complete



Right Horizontal Fissure 98% Complete



Left Oblique Fissure 99% Complete

Disclaimer: This report neither constitutes, nor replaces a radiological analysis. The medical and legal responsibility with respect to the diagnosis and choice of therapy remains solely with the responsible physician. Analysis by Imbio.